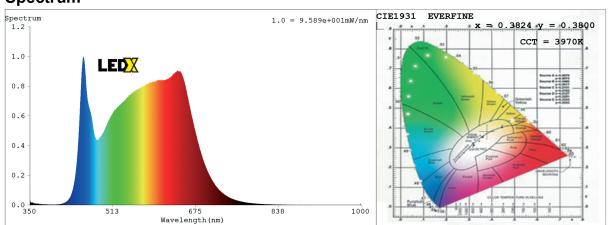


Light spectrum

a 50 watt LEDX Day light from 400-720nm

90° beam angle

Spectrum



Colorimetric Parameters

Chromaticity Coordinate: x = 0.3824 y = 0.3800 / u' = 0.2251 v' = 0.5033 (duv=9.42e-04)

CCT= 3970K Prcp WL: Ld=578.7nm Purity=28.8%

Peak WL: Lp=455nm FWHM: =29.0nm Ratio:R=19.9% G=75.5% B=4.6%

Render Index: Ra = 95.0

R1 =96 R2 =99 R3 =99 R4 =92 R5 =94 R6 =96 R7 =94

R8 = 91 R9 = 82 R10 = 96 R11 = 93 R12 = 72 R13 = 97 R14 = 99 R15 = 94

Photometric & Radiometric Parameters

Flux = 5197.2 Im Eff. : 86.87 Im/W Fe = 17.681 W

Photons1:1.374e+001 umol/s(400~500nm) Photons2:3.516e+001 umol/s(600~700nm)

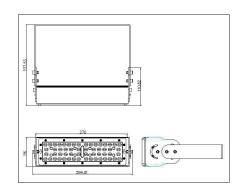
Photosynthetic:PPF:81.359umol/s PAR WATT:17108mW(400-700nm)

Electrical parameters

V = 220.2 V I = 0.2745 A P = 59.83 W PF = 0.9898 F=49.99 Hz







LEDX DAY LIGHT 50 watts including power adapter

| Item number | LEDX-Day light-50W-4000K |
|-----------------------|---|
| LED Type | SMD |
| LED Power adapter | Meanwell or equivalent |
| LED Power | 50 watt |
| Voltage | AC90~305V |
| Frequency | 50/60 Hz |
| Light color | 4000 Kelvin |
| Beam angle | 15°/40°/60° or 90° |
| Ambient temperature | -40° to +50°C |
| Luminous flux | 6000 Lumens |
| Colour reproduction | CRI 95 |
| Power Factor | ≥ 0,90 |
| Switching restistance | > 100000 |
| Start-up time | 1 second |
| Ingress Protection | IP66 |
| Protection class | 1 |
| Impact resistance | IK 08 |
| Weight | 2,45 kg |
| Dimensions | L278 x W86 x H230mm |
| Material | Aluminum, PMMA, Stainless Steel |
| Dimming | not dimmable dimmable optional: 0-10V, DALI or Zigbee |
| Others | incl. 2 meter connection with EU plug (EU plug IP20, only for test) Housing color gray/silver |
| Energy efficiency | E |
| Lifespan | L80/B20 at 50000 hours |
| Certificates | CE, RoHS |

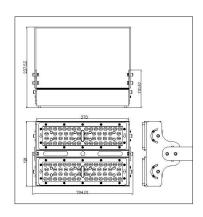












LEDX DAY LIGHT 100 watts including power adapter

| Item number | LEDX-Day light-100W-4000K |
|-----------------------|---|
| LED Type | SMD |
| LED Power adapter | Meanwell or equivalent |
| LED Power | 100 watt |
| Voltage | AC90~305V |
| Frequency | 50/60 Hz |
| Light color | 4000 Kelvin |
| Beam angle | 15°/40°/60° or 90° |
| Ambient temperature | -40° to +50°C |
| Luminous flux | 12000 Lumens |
| Colour reproduction | CRI 95 |
| Power Factor | ≥ 0,90 |
| Switching restistance | > 100000 |
| Start-up time | 1 second |
| Ingress Protection | IP66 |
| Protection class | I |
| Impact resistance | IK 08 |
| Weight | 3,95 kg |
| Dimensions | L278 x W191 x H230mm |
| Material | Aluminum, PMMA, Stainless Steel |
| Dimming | not dimmable dimmable optional: 0-10V, DALI or Zigbee |
| Others | incl. 2 meter connection with EU plug (EU plug IP20, only for test) Housing color gray/silver |
| Energy efficiency | E |
| Lifespan | L80/B20 at 50000 hours |
| Certificates | CE, RoHS |





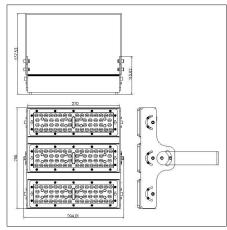
◯ ENERG[†]











LEDX DAY LIGHT 150 watts including power adapter

| Item number | LEDX-Day light-150W-4000K |
|-----------------------|---|
| LED Type | SMD |
| LED Power adapter | Meanwell or equivalent |
| LED Power | 150 watt |
| Voltage | AC90~305V |
| Frequency | 50/60 Hz |
| Light color | 4000 Kelvin |
| Beam angle | 15°/40°/60° or 90° |
| Ambient temperature | -40° to +50°C |
| Luminous flux | 18000 Lumens |
| Colour reproduction | CRI 95 |
| Power Factor | ≥ 0,90 |
| Switching restistance | > 100000 |
| Start-up time | 1 second |
| Ingress Protection | IP66 |
| Protection class | I |
| Impact resistance | IK 08 |
| Weight | 5,35 kg |
| Dimensions | L278 x W296 x H230mm |
| Material | Aluminum, PMMA, Stainless Steel |
| Dimming | not dimmable dimmable optional: 0-10V, DALI or Zigbee |
| Others | incl. 2 meter connection with EU plug (EU plug IP20, only for test) Housing color gray/silver |
| Energy efficiency | E |
| Lifespan | L80/B20 at 50000 hours |
| Certificates | CE, RoHS |



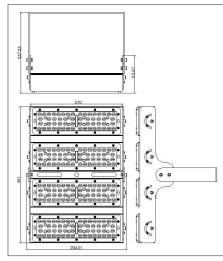












LEDX DAY LIGHT 200 watts including power adapter

| Item number | LEDX-Day light-200W-4000K |
|-----------------------|---|
| LED Type | SMD |
| LED Power adapter | Meanwell or equivalent |
| LED Power | 200 watt |
| Voltage | AC90~305V |
| Frequency | 50/60 Hz |
| Light color | 4000 Kelvin |
| Beam angle | 15°/40°/60° or 90° |
| Ambient temperature | -40° to +50°C |
| Luminous flux | 24000 Lumens |
| Colour reproduction | CRI 95 |
| Power Factor | ≥ 0,90 |
| Switching restistance | > 100000 |
| Start-up time | 1 second |
| Ingress Protection | IP66 |
| Protection class | 1 |
| Impact resistance | IK 08 |
| Weight | 6,85 kg |
| Dimensions | L278 x W401 x H230mm |
| Material | Aluminum, PMMA, Stainless Steel |
| Dimming | not dimmable dimmable optional: 0-10V, DALI or Zigbee |
| Others | incl. 2 meter connection with EU plug (EU plug IP20, only for test) Housing color gray/silver |
| Energy efficiency | E |
| Lifespan | L80/B20 at 50000 hours |
| Certificates | CE, RoHS |





◯ ENERG[†]









LEDX DAY LIGHT LINEAR 100 watts including power adapter

| Item number | LEDX-Day light-100W-Linear-4000K |
|-----------------------|---|
| LED Type | SMD |
| LED Power adapter | Meanwell or equivalent |
| LED Power | 100 watt |
| Voltage | AC90~305V |
| Frequency | 50/60 Hz |
| Light color | 4000 Kelvin |
| Beam angle | 15°/40°/60° or 90° |
| Ambient temperature | -40° to +50°C |
| Luminous flux | 12000 Lumens |
| Colour reproduction | CRI 95 |
| Power Factor | ≥ 0,90 |
| Switching restistance | > 100000 |
| Start-up time | 1 second |
| Ingress Protection | IP66 |
| Protection class | I |
| Impact resistance | IK 08 |
| Weight | 3,95 kg |
| Dimensions | L556 x W86 x H230mm |
| Material | Aluminum, PMMA, Stainless Steel |
| Dimming | not dimmable dimmable optional: 0-10V, DALI or Zigbee |
| Others | incl. 2 meter connection with EU plug (EU plug IP20, only for test) Housing color gray/silver |
| Energy efficiency | E |
| Lifespan | L80/B20 at 50000 hours |
| Certificates | CE, RoHS |









LEDX DAY LIGHT LINEAR 150 watts including power adapter

| Item number | LEDX-Day light-150W-Linear-4000K |
|-----------------------|---|
| LED Type | SMD |
| LED Power adapter | Meanwell or equivalent |
| LED Power | 150 watt |
| Voltage | AC90~305V |
| Frequency | 50/60 Hz |
| Light color | 4000 Kelvin |
| Beam angle | 15°/40°/60° or 90° |
| Ambient temperature | -40° to +50°C |
| Luminous flux | 18000 Lumens |
| Colour reproduction | CRI 95 |
| Power Factor | ≥ 0,90 |
| Switching restistance | > 100000 |
| Start-up time | 1 second |
| Ingress Protection | IP66 |
| Protection class | I |
| Impact resistance | IK 08 |
| Weight | 5,35 kg |
| Dimensions | L834 x W86 x H230mm |
| Material | Aluminum, PMMA, Stainless Steel |
| Dimming | not dimmable dimmable optional: 0-10V, DALI or Zigbee |
| Others | incl. 2 meter connection with EU plug (EU plug IP20, only for test) Housing color gray/silver |
| Energy efficiency | E |
| Lifespan | L80/B20 at 50000 hours |
| Certificates | CE, RoHS |



