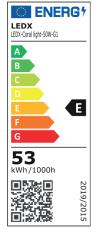


LEDX CORAL LIGHT G1 50 watts including power adapter

Item number	LEDX-Coral light-50W-G1
LED Type	SMD
LED Power adapter	Meanwell or equivalent
LED Power	50 watt
Voltage	AC90~305V
Frequency	50/60 Hz
Light color	10000 Kelvin
Beam angle	15°/40°/60° or 90°
Ambient temperature	-40° to +50°C
Luminous flux	5250 Lumens
Colour reproduction	CRI 75
Power Factor	≥ 0,90
Switching restistance	> 100000
Start-up time	1 second
Ingress Protection	IP66
Protection class	1
Impact resistance	IK 08
Weight	2,45 kg
Dimensions	L278 x W86 x H230mm
Material	Aluminum, PMMA, Stainless Steel
Dimming	not dimmable dimmable optional: 0-10V, DALI or Zigbee
Others	incl. 2 meter connection with EU plug (EU plug IP20, only for test) Housing color gray/silver
Energy efficiency	E
Lifespan	L70/B20 at 30000 hours
Certificates	CE, RoHS

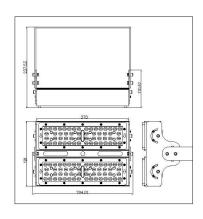












LEDX CORAL LIGHT G1 100 watts including power adapter

Item number	LEDX-Coral light-100W-G1
LED Type	SMD
LED Power adapter	Meanwell or equivalent
LED Power	100 watt
Voltage	AC90~305V
Frequency	50/60 Hz
Light color	10000 Kelvin
Beam angle	15°/40°/60° or 90°
Ambient temperature	-40° to +50°C
Luminous flux	10500 Lumens
Colour reproduction	CRI 75
Power Factor	≥ 0,90
Switching restistance	> 100000
Start-up time	1 second
Ingress Protection	IP66
Protection class	1
Impact resistance	IK 08
Weight	3,95 kg
Dimensions	L278 x W191 x H230mm
Material	Aluminum, PMMA, Stainless Steel
Dimming	not dimmable dimmable optional: 0-10V, DALI or Zigbee
Others	incl. 2 meter connection with EU plug (EU plug IP20, only for test) Housing color gray/silver
Energy efficiency	E
Lifespan	L70/B20 at 30000 hours
Certificates	CE, RoHS





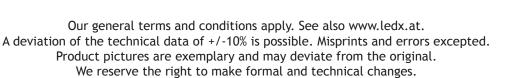
ENERG 5

LEDX

LEDX-Coral light-100W-G1

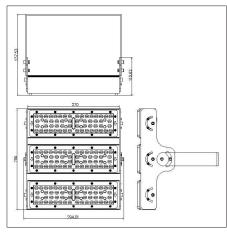













LEDX CORAL LIGHT G1 150 watts including power adapter

Item number	LEDX-Coral light-150W-G1
LED Type	SMD
LED Power adapter	Meanwell or equivalent
LED Power	150 watt
Voltage	AC90~305V
Frequency	50/60 Hz
Light color	10000 Kelvin
Beam angle	15°/40°/60° or 90°
Ambient temperature	-40° to +50°C
Luminous flux	15600 Lumens
Colour reproduction	CRI 75
Power Factor	≥ 0,90
Switching restistance	> 100000
Start-up time	1 second
Ingress Protection	IP66
Protection class	I
Impact resistance	IK 08
Weight	5,35 kg
Dimensions	L278 x W296 x H230mm
Material	Aluminum, PMMA, Stainless Steel
Dimming	not dimmable dimmable optional: 0-10V, DALI or Zigbee
Others	incl. 2 meter connection with EU plug (EU plug IP20, only for test) Housing color gray/silver
Energy efficiency	E
Lifespan	L70/B20 at 30000 hours
Certificates	CE, RoHS





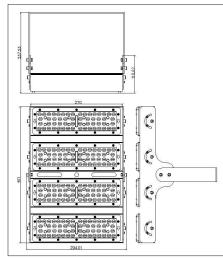
◯ ENERG[†] LEDX LEDX-Coral light-150W-G1











LEDX CORAL LIGHT G1 200 watts including power adapter

Item number	LEDX-Coral light-200W-G1
LED Type	SMD
LED Power adapter	Meanwell or equivalent
LED Power	200 watt
Voltage	AC90~305V
Frequency	50/60 Hz
Light color	10000 Kelvin
Beam angle	15°/40°/60° or 90°
Ambient temperature	-40° to +50°C
Luminous flux	21000 Lumens
Colour reproduction	CRI 75
Power Factor	≥ 0,90
Switching restistance	> 100000
Start-up time	1 second
Ingress Protection	IP66
Protection class	1
Impact resistance	IK 08
Weight	6,85 kg
Dimensions	L278 x W401 x H230mm
Material	Aluminum, PMMA, Stainless Steel
Dimming	not dimmable dimmable optional: 0-10V, DALI or Zigbee
Others	incl. 2 meter connection with EU plug (EU plug IP20, only for test) Housing color gray/silver
Energy efficiency	E
Lifespan	L70/B20 at 30000 hours
Certificates	CE, RoHS





◯ ENERG[†]

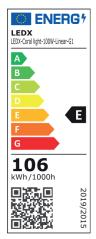




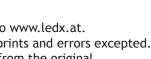


LEDX CORAL LIGHT LINEAR G1 100 watts including power adapter

Item number	LEDX-Coral light-100W-Linear-G1
LED Type	SMD
LED Power adapter	Meanwell or equivalent
LED Power	100 watt
Voltage	AC90~305V
Frequency	50/60 Hz
Light color	10000 Kelvin
Beam angle	15°/40°/60° or 90°
Ambient temperature	-40° to +50°C
Luminous flux	10500 Lumens
Colour reproduction	CRI 75
Power Factor	≥ 0,90
Switching restistance	> 100000
Start-up time	1 second
Ingress Protection	IP66
Protection class	I
Impact resistance	IK 08
Weight	3,95 kg
Dimensions	L556 x W86 x H230mm
Material	Aluminum, PMMA, Stainless Steel
Dimming	not dimmable dimmable optional: 0-10V, DALI or Zigbee
Others	incl. 2 meter connection with EU plug (EU plug IP20, only for test) Housing color gray/silver
Energy efficiency	E
Lifespan	L70/B20 at 30000 hours
Certificates	CE, RoHS











LEDX CORAL LIGHT LINEAR G1 150 watts including power adapter

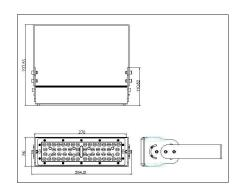
Item number	LEDX-Coral light-150W-Linear-G1
LED Type	SMD
LED Power adapter	Meanwell or equivalent
LED Power	150 watt
Voltage	AC90~305V
Frequency	50/60 Hz
Light color	10000 Kelvin
Beam angle	15°/40°/60° or 90°
Ambient temperature	-40° to +50°C
Luminous flux	15600 Lumens
Colour reproduction	CRI 75
Power Factor	≥ 0,90
Switching restistance	> 100000
Start-up time	1 second
Ingress Protection	IP66
Protection class	I
Impact resistance	IK 08
Weight	5,35 kg
Dimensions	L834 x W86 x H230mm
Material	Aluminum, PMMA, Stainless Steel
Dimming	not dimmable dimmable optional: 0-10V, DALI or Zigbee
Others	incl. 2 meter connection with EU plug (EU plug IP20, only for test) Housing color gray/silver
Energy efficiency	E
Lifespan	L70/B20 at 30000 hours
Certificates	CE, RoHS











LEDX CORAL LIGHT G2 50 watts including power adapter

Item number	LEDX-Coral light-50W-G2
LED Type	SMD
LED Power adapter	Meanwell or equivalent
LED Power	50 watt
Voltage	AC90~305V
Frequency	50/60 Hz
Light color	12000 Kelvin
Beam angle	15°/40°/60° or 90°
Ambient temperature	-40° to +50°C
Luminous flux	5250 Lumens
Colour reproduction	CRI 74
Power Factor	≥ 0,90
Switching restistance	> 100000
Start-up time	1 second
Ingress Protection	IP66
Protection class	I
Impact resistance	IK 08
Weight	2,45 kg
Dimensions	L278 x W86 x H230mm
Material	Aluminum, PMMA, Stainless Steel
Dimming	not dimmable dimmable optional: 0-10V, DALI or Zigbee
Others	incl. 2 meter connection with EU plug (EU plug IP20, only for test) Housing color gray/silver
Energy efficiency	E
Lifespan	L70/B20 at 30000 hours
Certificates	CE, RoHS



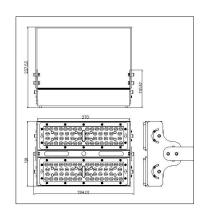




◯ ENERG[†]








LEDX CORAL LIGHT G2 100 watts including power adapter

Item number	LEDX-Coral light-100W-G2
LED Type	SMD
LED Power adapter	Meanwell or equivalent
LED Power	100 watt
Voltage	AC90~305V
Frequency	50/60 Hz
Light color	12000 Kelvin
Beam angle	15°/40°/60° or 90°
Ambient temperature	-40° to +50°C
Luminous flux	10500 Lumens
Colour reproduction	CRI 74
Power Factor	≥ 0,90
Switching restistance	> 100000
Start-up time	1 second
Ingress Protection	IP66
Protection class	1
Impact resistance	IK 08
Weight	3,95 kg
Dimensions	L278 x W191 x H230mm
Material	Aluminum, PMMA, Stainless Steel
Dimming	not dimmable dimmable optional: 0-10V, DALI or Zigbee
Others	incl. 2 meter connection with EU plug (EU plug IP20, only for test) Housing color gray/silver
Energy efficiency	E
Lifespan	L70/B20 at 30000 hours
Certificates	CE, RoHS

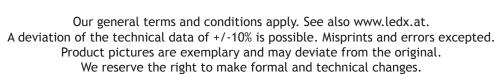




◯ ENERG[†]














LEDX CORAL LIGHT G2 150 watts including power adapter

Item number	LEDX-Coral light-150W-G2
LED Type	SMD
LED Power adapter	Meanwell or equivalent
LED Power	150 watt
Voltage	AC90~305V
Frequency	50/60 Hz
Light color	12000 Kelvin
Beam angle	15°/40°/60° or 90°
Ambient temperature	-40° to +50°C
Luminous flux	15600 Lumens
Colour reproduction	CRI 74
Power Factor	≥ 0,90
Switching restistance	> 100000
Start-up time	1 second
Ingress Protection	IP66
Protection class	I
Impact resistance	IK 08
Weight	5,35 kg
Dimensions	L278 x W296 x H230mm
Material	Aluminum, PMMA, Stainless Steel
Dimming	not dimmable dimmable optional: 0-10V, DALI or Zigbee
Others	incl. 2 meter connection with EU plug (EU plug IP20, only for test) Housing color gray/silver
Energy efficiency	E
Lifespan	L70/B20 at 30000 hours
Certificates	CE, RoHS





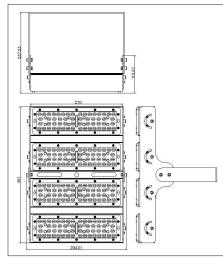
◯ ENERG[†]











LEDX CORAL LIGHT G2 200 watts including power adapter

Item number	LEDX-Coral light-200W-G2
LED Type	SMD
LED Power adapter	Meanwell or equivalent
LED Power	200 watt
Voltage	AC90~305V
Frequency	50/60 Hz
Light color	12000 Kelvin
Beam angle	15°/40°/60° or 90°
Ambient temperature	-40° to +50°C
Luminous flux	21000 Lumens
Colour reproduction	CRI 74
Power Factor	≥ 0,90
Switching restistance	> 100000
Start-up time	1 second
Ingress Protection	IP66
Protection class	I
Impact resistance	IK 08
Weight	6,85 kg
Dimensions	L278 x W401 x H230mm
Material	Aluminum, PMMA, Stainless Steel
Dimming	not dimmable dimmable optional: 0-10V, DALI or Zigbee
Others	incl. 2 meter connection with EU plug (EU plug IP20, only for test) Housing color gray/silver
Energy efficiency	E
Lifespan	L70/B20 at 30000 hours
Certificates	CE, RoHS





◯ ENERG[†]







LEDX CORAL LIGHT LINEAR G2 100 watts including power adapter

Item number	LEDX-Coral light-100W-Linear-G2
LED Type	SMD
LED Power adapter	Meanwell or equivalent
LED Power	100 watt
Voltage	AC90~305V
Frequency	50/60 Hz
Light color	12000 Kelvin
Beam angle	15°/40°/60° or 90°
Ambient temperature	-40° to +50°C
Luminous flux	10500 Lumens
Colour reproduction	CRI 74
Power Factor	≥ 0,90
Switching restistance	> 100000
Start-up time	1 second
Ingress Protection	IP66
Protection class	1
Impact resistance	IK 08
Weight	3,95 kg
Dimensions	L556 x W86 x H230mm
Material	Aluminum, PMMA, Stainless Steel
Dimming	not dimmable dimmable optional: 0-10V, DALI or Zigbee
Others	incl. 2 meter connection with EU plug (EU plug IP20, only for test) Housing color gray/silver
Energy efficiency	E
Lifespan	L70/B20 at 30000 hours
Certificates	CE, RoHS









LEDX CORAL LIGHT LINEAR G2 150 watts including power adapter

Item number	LEDX-Coral light-150W-Linear-G2
LED Type	SMD
LED Power adapter	Meanwell or equivalent
LED Power	150 watt
Voltage	AC90~305V
Frequency	50/60 Hz
Light color	12000 Kelvin
Beam angle	15°/40°/60° or 90°
Ambient temperature	-40° to +50°C
Luminous flux	15600 Lumens
Colour reproduction	CRI 74
Power Factor	≥ 0,90
Switching restistance	> 100000
Start-up time	1 second
Ingress Protection	IP66
Protection class	I
Impact resistance	IK 08
Weight	5,35 kg
Dimensions	L834 x W86 x H230mm
Material	Aluminum, PMMA, Stainless Steel
Dimming	not dimmable dimmable optional: 0-10V, DALI or Zigbee
Others	incl. 2 meter connection with EU plug (EU plug IP20, only for test) Housing color gray/silver
Energy efficiency	E
Lifespan	L70/B20 at 30000 hours
Certificates	CE, RoHS



