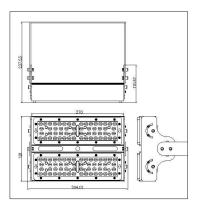


LEDX CORAL LIGHT G1 50 watts including power adapter

Item number	LEDX-Coral light-50W-G1		W
LED Type	SMD		
LED Power adapter	Meanwell or equivalent	E S	000000
LED Power	50 watt		
Voltage	AC90~305V	3 2	-10
Frequency	50/60 Hz		
Light color	10000 Kelvin		
Beam angle	15°/40°/60° or 90°	1	
Ambient temperature	-40° to +50°C		
Luminous flux	5250 Lumens	1	
Colour reproduction	CRI 75		
Power Factor	≥ 0,90	1	
Switching restistance	> 100000		
Start-up time	1 second]	
Ingress Protection	IP66		
Protection class	1]	
Impact resistance	IK 08		
Weight	2,45 kg]	
Dimensions	L278 x W86 x H230mm		
Material	Aluminum, PMMA, Stainless Steel		
Dimming	not dimmable dimmable optional: 0-10V, DALI or Zigbee		
Others	incl. 2 meter connection with EU plug (EU plug IP20, only for test) Housing color gray/silver		
Energy efficiency	E		
Lifespan	L70/B20 at 30000 hours		
Certificates	CE, RoHS		RoH








LEDX CORAL LIGHT G1 100 watts including power adapter

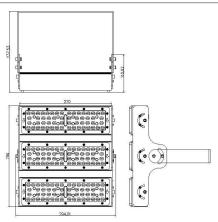
Item number	LEDX-Coral light-100W-G1
LED Type	SMD
LED Power adapter	Meanwell or equivalent
LED Power	100 watt
Voltage	AC90~305V
Frequency	50/60 Hz
Light color	10000 Kelvin
Beam angle	15°/40°/60° or 90°
Ambient temperature	-40° to +50°C
Luminous flux	10500 Lumens
Colour reproduction	CRI 75
Power Factor	<u>≥</u> 0,90
Switching restistance	> 100000
Start-up time	1 second
Ingress Protection	IP66
Protection class	1
Impact resistance	IK 08
Weight	3,95 kg
Dimensions	L278 x W191 x H230mm
Material	Aluminum, PMMA, Stainless Steel
Dimming	not dimmable dimmable optional: 0-10V, DALI or Zigbee
Others	incl. 2 meter connection with EU plug (EU plug IP20, only for test) Housing color gray/silver
Energy efficiency	E
Lifespan	L70/B20 at 30000 hours
Certificates	CE, RoHS









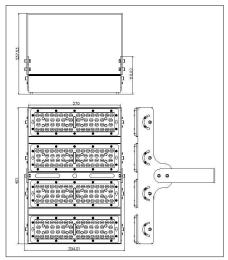


LEDX CORAL LIGHT G1 150 watts including power adapter

Item number	LEDX-Coral light-150W-G1	· · · · · · · · · · · · · · · · · · ·
LED Type	SMD	This is about the
LED Power adapter	Meanwell or equivalent	Finness contraction of
LED Power	150 watt	factor a star
Voltage	AC90~305V	
Frequency	50/60 Hz	
Light color	10000 Kelvin	
Beam angle	15°/40°/60° or 90°	
Ambient temperature	-40° to +50°C	
Luminous flux	15600 Lumens	
Colour reproduction	CRI 75	
Power Factor	≥ 0,90	
Switching restistance	> 100000	
Start-up time	1 second	
Ingress Protection	IP66	
Protection class	1	
Impact resistance	IK 08	
Weight	5,35 kg	LEDX LEDX-Coral light-150W-G1
Dimensions	L278 x W296 x H230mm	
Material	Aluminum, PMMA, Stainless Steel	
Dimming	not dimmable dimmable optional: 0-10V, DALI or Zigbee	
Others	incl. 2 meter connection with EU plug (EU plug IP20, only for test) Housing color gray/silver	۲ ۲ 159
Energy efficiency	E	
Lifespan	L70/B20 at 30000 hours	
Certificates	CE, RoHS	







LEDX CORAL LIGHT G1 200 watts including power adapter

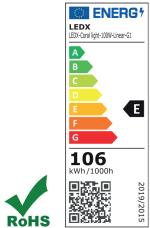
Item number	LEDX-Coral light-200W-G1	1 million and
LED Type	SMD	
LED Power adapter	Meanwell or equivalent	
LED Power	200 watt	
Voltage	AC90~305V	
Frequency	50/60 Hz	
Light color	10000 Kelvin	
Beam angle	15°/40°/60° or 90°	
Ambient temperature	-40° to +50°C	° ° r
Luminous flux	21000 Lumens	
Colour reproduction	CRI 75	
Power Factor	≥ 0,90	
Switching restistance	> 100000	
Start-up time	1 second	_
Ingress Protection	IP66	
Protection class	1	
Impact resistance	IK 08	
Weight	6,85 kg	LEDX LEDX-Coral light-200W-G1
Dimensions	L278 x W401 x H230mm	A
Material	Aluminum, PMMA, Stainless Steel	В
Dimming	not dimmable dimmable optional: 0-10V, DALI or Zigbee	
Others	incl. 2 meter connection with EU plug (EU plug IP20, only for test) Housing color gray/silver	G 212
Energy efficiency	E	kWh/1000h
Lifespan	L70/B20 at 30000 hours	
Certificates	CE, RoHS	





LEDX CORAL LIGHT LINEAR G1 100 watts including power adapter

ltem number	LEDX-Coral light-100W-Linear-G1		
LED Type	SMD		
LED Power adapter	Meanwell or equivalent		
LED Power	100 watt		
Voltage	AC90~305V		
Frequency	50/60 Hz		
Light color	10000 Kelvin		
Beam angle	15°/40°/60° or 90°		
Ambient temperature	-40° to +50°C		
Luminous flux	10500 Lumens		
Colour reproduction	CRI 75		
Power Factor	<u>≥</u> 0,90		
Switching restistance	> 100000		
Start-up time	1 second		
Ingress Protection	IP66		
Protection class	1		
Impact resistance	IK 08		
Weight	3,95 kg		
Dimensions	L556 x W86 x H230mm		
Material	Aluminum, PMMA, Stainless Steel		
Dimming	not dimmable dimmable optional: 0-10V, DALI or Zigbee		
Others	incl. 2 meter connection with EU plug (EU plug IP20, only for test) Housing color gray/silver		
Energy efficiency	E		
Lifespan	L70/B20 at 30000 hours		
Certificates	CE, RoHS	して	20







LEDX CORAL LIGHT LINEAR G1 150 watts including power adapter

Item number	LEDX-Coral light-150W-Linear-G1
LED Type	SMD
LED Power adapter	Meanwell or equivalent
LED Power	150 watt
Voltage	AC90~305V
Frequency	50/60 Hz
Light color	10000 Kelvin
Beam angle	15°/40°/60° or 90°
Ambient temperature	-40° to +50°C
Luminous flux	15600 Lumens
Colour reproduction	CRI 75
Power Factor	<u>≥</u> 0,90
Switching restistance	> 100000
Start-up time	1 second
Ingress Protection	IP66
Protection class	1
Impact resistance	IK 08
Weight	5,35 kg
Dimensions	L834 x W86 x H230mm
Material	Aluminum, PMMA, Stainless Steel
Dimming	not dimmable dimmable optional: 0-10V, DALI or Zigbee
Others	incl. 2 meter connection with EU plug (EU plug IP20, only for test) Housing color gray/silver
Energy efficiency	E
Lifespan	L70/B20 at 30000 hours
Certificates	CE, RoHS

